How To Join Dean Candidate Forums On Line

- 1. Click on the appropriate link:
 - a. MAUREEN MCCANN: April 25, 200-300 PM, MU Horizon Room <u>https://oregonstate.webex.com/oregonstate/onstage/g.php?MTID=edd2e53877ff16957898</u> <u>bf6601c6b1c9a</u>
 - b. MARK MCLELLAN: April 26, 130-230 PM, MU Horizon Room <u>https://oregonstate.webex.com/oregonstate/onstage/g.php?MTID=e07c428159b0da8afadd</u> <u>6afc62dccdd83</u>
 - c. ALAN SAMS: May 3, 200-300 PM, MU Horizon Room https://oregonstate.webex.com/oregonstate/onstage/g.php?MTID=e18378cbe70ab37d03a 8cb9646297e613
 - d. KITTY CARDWELL: May 7, 100-200 PM, MU Horizon Room <u>https://oregonstate.webex.com/oregonstate/onstage/g.php?MTID=e5c621822004f06d576</u> <u>d4f7b754e29bd7</u>

2. Enter your contact information

3. Click "Join Now"

- a. You may be required you do a Java app install if first time using WebEx.
- b. If unable to install, click "Join by browser NEW!"
- 4. Connect to the audio portion of the meeting. (Video feed from host will be automatic)

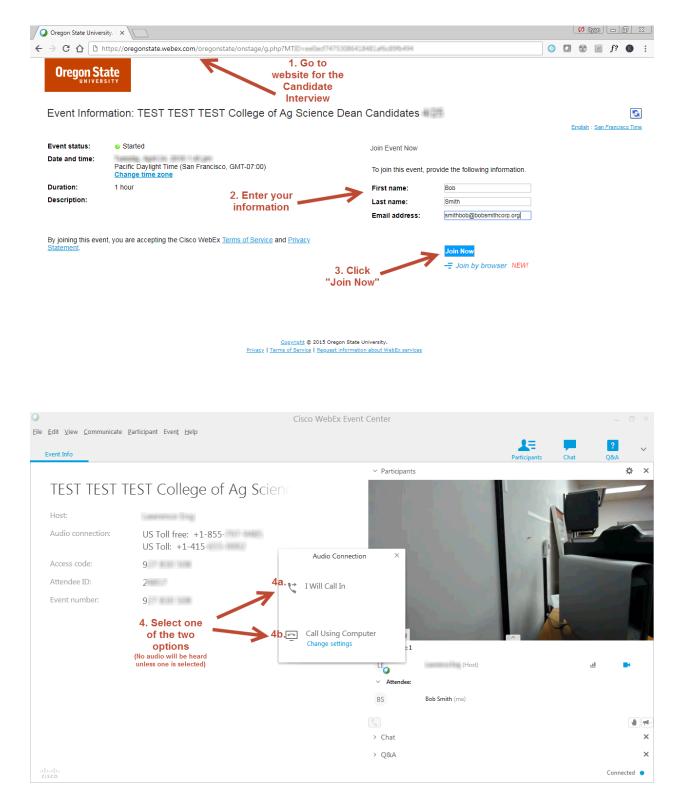
4a. Select whether you want to use a telephone (4a) to hear the interview If selecting this method, use a cell phone, home phone, or office phone and dial-in to the phone number following the audio prompts using the information from the screen.

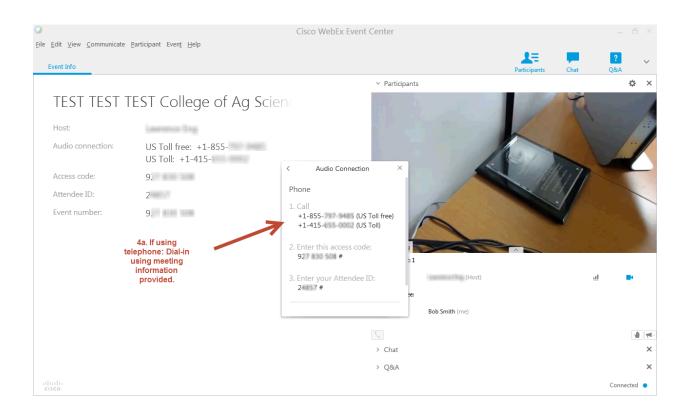
4b. Or, select whether you would like to use your computer speakers (4b) to hear If selecting this method, click "Call Using Computer", select "Start Test" from the pop-up and then click "test." Ensure you hear a tone from your speakers. If you do not, adjust volume and click "test" again. You will be muted for the duration of the meeting, so you can ignore the microphone volumes. Click "OK" when complete, you should get a screen showing "Connected" and begin hearing sound, as long as the host site is unmuted and speaking. It could be that host is muted until the start of the meeting.

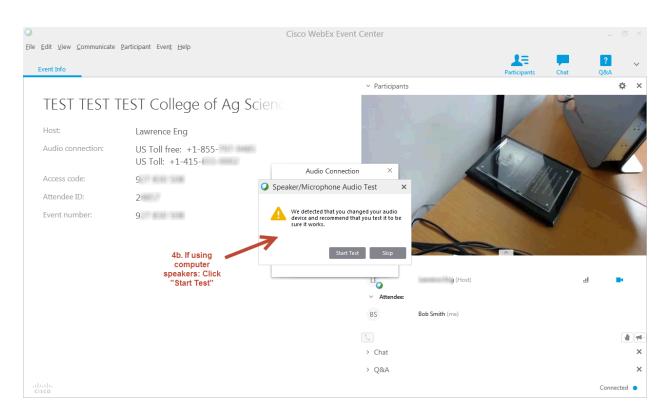
How to Ask the Host Location a Question During Meeting

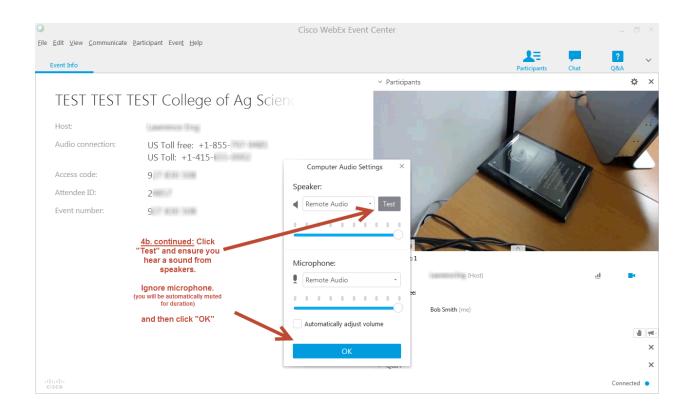
- 1. Click "Chat" from the lower right corner of your WebEx window.
- 2. Note, this will collapse/hide the video feed and expand the chat window
- 3. Select whom you would like to send the question to from the drop down, and then type out your question.

- 4. Click "Send" when you're ready to send the question
- 5. To get the video feed back onto your screen, click "Participant" on the upper right of your WebEx window.

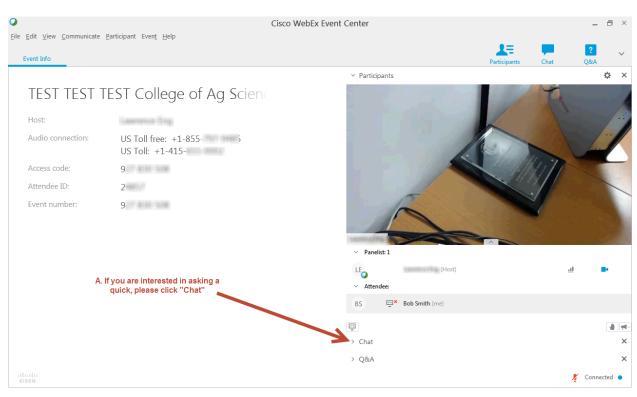








) ile <u>E</u> dit <u>V</u> iew <u>C</u> ommunicate	Participant Event Help	Cisco WebEx Event Center		
Event Info			Partici	
		✓ Partici	ipants	¢×
TEST TEST 1	TEST College of Ag Scien	C iii	S	R
Host:	Lawrence Grap			· · · ·
Audio connection:	US Toll free: +1-855- US Toll: +1-415-			
Access code:	9	Audio Connection X		MAT
Attendee ID:	2			
Event number:	9	\checkmark		
		Connected	:1	
			(Host)	<u>.11</u>
			e:	
			Bob Smith (me)	
		> Chat		×
		> Q&A		×
alialia cisco				🏌 Connected 🌒



How to Ask the Host Location a Question During Meeting

